

/2022-23

Ref. No.

Date: - /02/2023

# Report of Analysis of Feedback on Curriculum Collected From Different Stakeholders

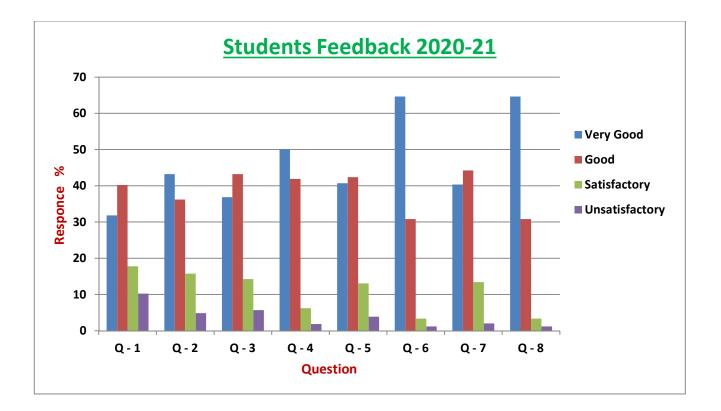
Academic Year: 2020-21

#### Students Feedback:

The students are the most important stakeholders of Higher Education systems. The interest and participation of students at all levels in both internal quality assurance and external quality assurance have to play a central role. We have collected feedback from our students. A special five point scale feedback form on the curriculum is development. We have collect total **136** student's feedback on the syllabus of the various programmes designed by the Savitribai Phule Pune University, Pune.

		Response In %				
Q.	Parameters	Α	В	С	D	
		Very Good	Good	Satisfactory	Unsatisfactory	
1.	Depth of the Course, Content including project work if any	31.83	40.20	17.76	10.21	
2.	Extent of coverage of course	43.22	36.18	15.75	04.85	
3.	Applicability or relevance to real life situation	36.85	43.22	14.24	05.69	
4.	Learning value (in term of knowledge, concepts, manual skills, analytical abilities, & broadening perspectives)	50.08	41.88	06.20	01.84	
5.	Clarity & relevance of textual reading material	40.70	42.38	13.07	03.85	
6.	Relevance of additional source material (Library)	64.66	30.82	03.35	01.17	
7.	Extent of effort required by students	40.37	44.22	13.40	02.01	
8.	Overall rating	64.66	30.82	03.35	01.17	
	Average %	46.55	38.72	10.89	3.85	





On an average 46.55% students are very good, 38.72% are good, 10.89% are satisfactory and 3.85% are unsatisfactory with the current syllabus of the various programmes designed by the Savitribai Phule Pune University, Pune.

## **Teachers Feedback :**

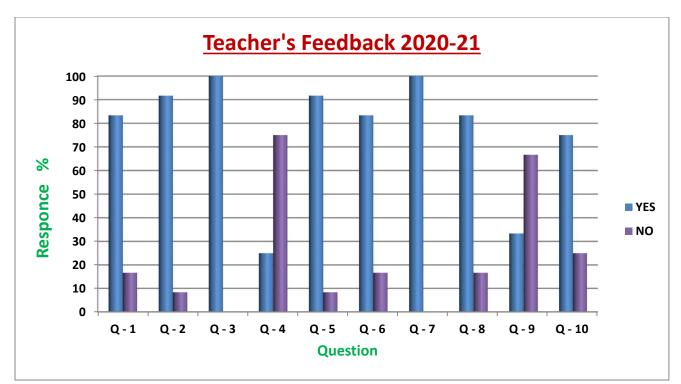
The college is affiliated to the Savitribai Phule Pune University, Pune and follows the prescribed curriculum. Feedback on curriculum is taken by the respective subject teachers regarding suggestions on improvement of the syllabus. We have collect **12** teachers feedback on the curriculum and analyzed.

Q.			Respon	nse In %			
	Parameters	Y	YES	NO			
		Total	%	Total	%		
1.	Does the syllabus reflect current content	10	83.33	02	16.67		



	Average %		76.67		23.33
10.	Does the syllabus reflects good balance between theory and practical's	09	75.00	03	25.00
9.	Is there a need of review of the syllabus	04	33.33	08	66.67
8.	Does the course contents fulfilled the need of students	10	83.33	02	16.67
7.	Are the books prescribed / listed as reference materials relevant and updated	12	100.00	00	0.00
6.	Is the current syllabus / course content made interest in the subject area	10	83.33	02	16.67
5.	Does the course / programmes of studies carries sufficient number of optional papers	11	91.67	01	8.33
4.	Is the syllabus heavy for the students	03	25.00	09	75.00
3.	Are the programmes outcomes, programmes specific outcomes and course outcomes of the syllabi is well defined	12	100.00	00	0.00
2.	Does the current syllabus is need based	11	91.67	01	8.33





From the above table & diagram it is observed that the more than 83 % teacher's rated the syllabus reflects current content, 91.67 % need based and well defined. However, 33.33 % teachers rated there is need of review of the syllabus. On an average more than 76.67 % teachers are satisfied with the current content of the syllabi.

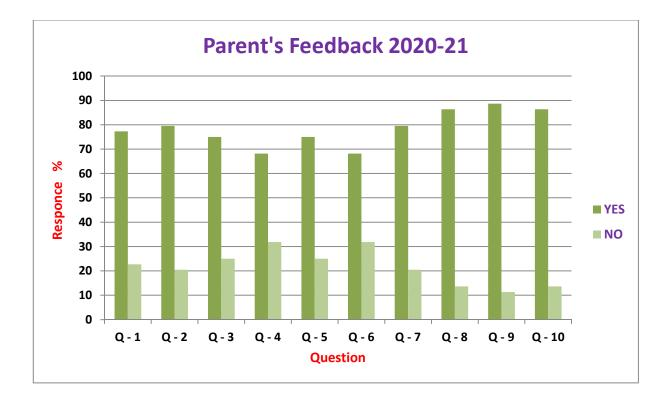
### Parent Feedback:

The online feedback from the parents is collected on the current syllabus of the various programmes and analyzed. We have received total **44** parent's feedback on the current content of the syllabus. Analysis of the total **44** feedback received from the parents is done as follows:

			Respons	e In %	
Q.	Parameters	Parameters YES		NO	
		Total	%	Total	%
1.	Whether the syllabus of your child having current content	34	77.27	10	22.73
2.	Does the content of the syllabus is heavy for your child	35	79.55	09	20.45
3.	Whether the course curriculum intellectually motivate your child	33	75.00	11	25.00



	Average %		78.41		21.59
10.	Does the your child gets adequate knowledge from the course	38	86.36	06	13.64
9.	Does the syllabus is relevant to the solution for the local problems	39	88.64	05	11.36
8.	Whether study tour or field visits are necessary for enhancing the learning ability of your child	38	86.36	06	13.64
7.	Whether the child achieved the course outcomes after completing the courses	35	79.55	09	20.45
6.	Were the course is applicable in daily life	30	68.18	14	31.82
5.	Does the course help in developing personality of your child	33	75.00	11	25.00
4.	Was the course curriculum fulfilling your child expectations	30	68.18	14	31.82



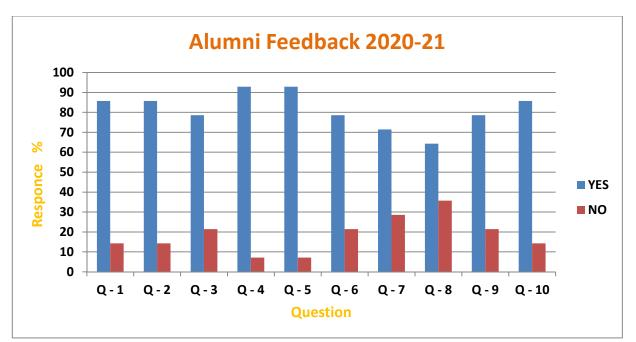
From the above table & diagram it is observed that the on an average 78 % parents are satisfied with the current content of the syllabus designed by Savitribai Phule Pune University Pune.

#### Alumni Feedback:

Our alumni are valuable for us. They provide us the inputs regarding improvement in facilities and employability of our students. We appeal our alumni to provide there sincere feedback on curriculum. We have received total **14** alumni online feedback on syllabus designed by Savitribai Phule Pune University Pune. Based on the comments of the alumni, the analysis is done as follows :

		Resp		Response In %			
Q.	Parameters	YE	YES	YES		0	
		Total	%	Total	%		
1.	Was the syllabus updated enough	12	85.71	2	14.29		
2.	Was the course content interesting	12	85.71	2	14.29		
3.	Did the course curriculum intellectually stimulate you	11	78.57	3	21.43		
4.	Was the course curriculum fulfilling your expectations	13	92.86	1	7.14		
5.	Does the syllabus create any interest to pursue post graduation / research in the particular subject	13	92.86	1	7.14		
6.	Did the subject / course help in developing your personality	11	78.57	3	21.43		
7.	Were the subject applicable in your practical / daily life	10	71.43	4	28.57		
8.	Were reading material and references regarding curriculum / subject easily found	9	64.29	5	35.71		
9.	Was the subject relevance to your job and the future aspirations	11	78.57	3	21.43		
10.	Does the syllabi is effective in enhancing team work abilities	12	85.71	2	14.29		
	Average %		81.43		18.57		





The above table shows that on an average more than 81% alumni's are satisfied with the current syllabus of the programmes B.A. & B.Com designed by Savitribai Phule Pune University, Pune.

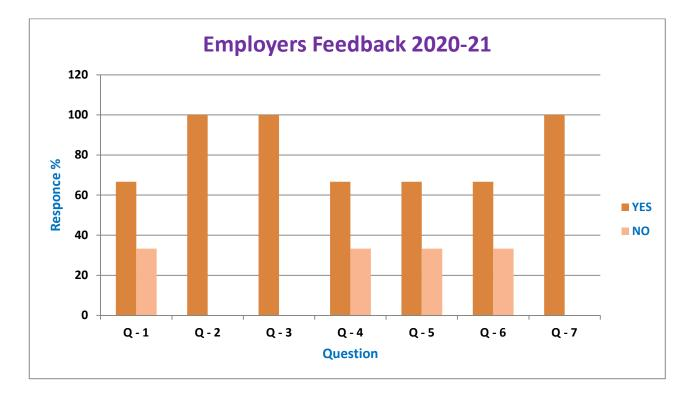
# **Employers Feedback:**

Employer's feedback is collected and analyzed on the syllabus designed by Savitribai Phule Pune University Pune. We have received total **03** employer's online feedback for the current academic year.

			Respons	se In %	
Q.	Parameters	YES		N	0
		Total	%	Total	%
1.	Was the curriculum followed by the employee relevant for	2	66.67	1	33.33
1.	employability?	Z	00.07	L T	55.55
2.	Whether the curriculum is effective in developing innovative	3	100.00	0	0.00
2.	thinking	3	100.00		0.00
3.	Does the syllabus is effective in developing skill oriented	3	100.00	0	0.00
5.	human recourses	5			0.00
4.	Whether the syllabus is helpful for development of team work	2	66.67	1	33.33
4.	abilities	2	00.07		55.55
5.	Does the current syllabus is need based	2	66.67	1	33.33
6.	Does the syllabus is effective for development of	2	66.67	1	33.33



	entrepreneurship				
7.	Whether curriculum is effective for development of communication skills	3	100.00	0	0.00
	Average %		80.95		19.05



From the above table & diagram it is seen that the 100% employer say that the curriculum is effective for development of communication skills and developing innovation. More than 66 % employers rated that the curriculum is need based & developing entrepreneurship. In an average 81 % employer satisfied the syllabus design by Savitribai Phule Pune University, Pune.



1152 .G.Baviskar) (Dr RINCIPAL Science ce & Nashik College, Manmad, Dist