

/2022-23

Ref. No.

Date: - /02/2023

Report of Analysis of Feedback on Curriculum Collected From Different Stakeholders

Academic Year: 2017-18

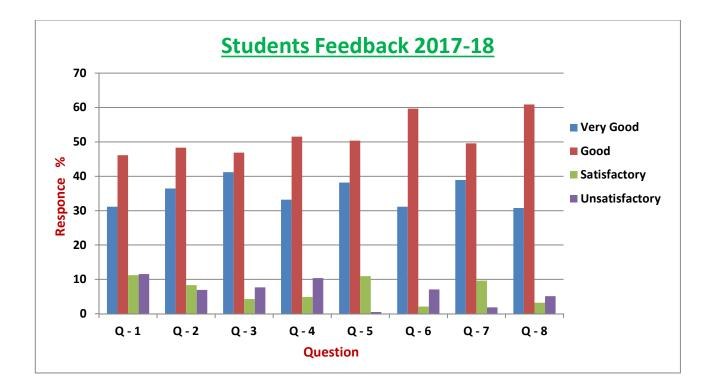
Report of Analysis of Feedback on Curriculum Collected From Different Stakeholders Academic Year: 2017-18

Students Feedback :

The students are the most important stakeholders of Higher Education systems. The interest and participation of students at all levels in both internal quality assurance and external quality assurance have to play a central role. We have collected feedback from our students. We have collect total **193** student's feedback on the syllabus of the various programmes designed by the Savitribai Phule Pune University, Pune.

		Response In %				
Q.	Parameters	Α	В	С	D	
		Very Good	Good	Satisfactory	Unsatisfactory	
1.	Depth of the Course, Content including project work if any	31.13	46.12	11.22	11.53	
2.	Extent of coverage of course	36.45	48.3	8.32	6.93	
3.	Applicability or relevance to real life situation	41.18	46.85	4.29	7.68	
4.	Learning value (in term of knowledge, concepts, manual skills, analytical abilities, & broadening perspectives)	33.2	51.52	4.9	10.38	
5.	Clarity & relevance of textual reading material	38.15	50.38	10.95	0.52	
6.	Relevance of additional source material (Library)	31.12	59.68	2.12	7.08	
7.	Extent of effort required by students	38.9	49.58	9.63	1.89	
8.	Overall rating	30.75	60.88	3.24	5.13	
Average % 35.11 51.66 6.83 6. 39					6. 39	





On an average 35.11% students are very good, 51.66% are good, 06.83% are satisfactory and 6.39% are unsatisfactory with the current syllabus of the various programmes designed by the Savitribai Phule Pune University, Pune.

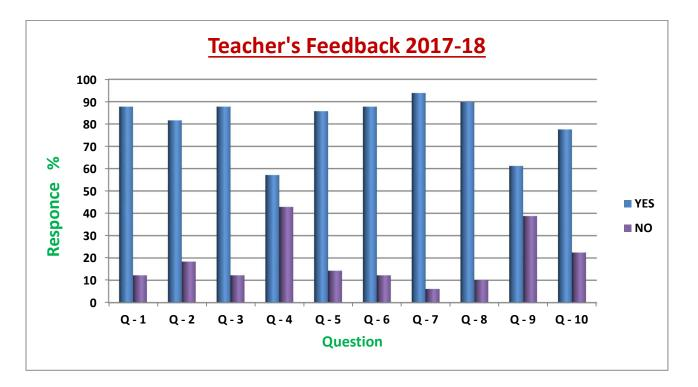
Teachers Feedback :

The college is affiliated to the Savitribai Phule Pune University, Pune and follows the prescribed curriculum. Feedback on curriculum is taken by the respective subject teachers regarding suggestions on improvement of the syllabus. We have collect **49** teachers feedback on the curriculum and analyzed.

			Response In %			
Q.	Parameters		ΈS	NO		
		Total	%	Total	%	
1.	Does the syllabus reflect current content	43	87.76	6	12.24	
2.	Does the current syllabus is need based	40	81.63	9	18.37	



3.	Are the programmes outcomes, programmes specific outcomes and course outcomes of the syllabi is well defined	43	87.76	6	12.24
4.	Is the syllabus heavy for the students	28	57.14	21	42.86
5.	Does the course / programmes of studies carries sufficient number of optional papers	42	85.71	7	14.29
6.	Is the current syllabus / course content made interest in the subject area	43	87.76	6	12.24
7.	Are the books prescribed / listed as reference materials relevant and updated	46	93.88	3	6.12
8.	Does the course contents fulfilled the need of students	44	89.80	5	10.20
9.	Is there a need of review of the syllabus	30	61.22	19	38.78
10.	Does the syllabus reflects good balance between theory and practical's	38	77.55	11	22.45
	Average %		81.02		18.98



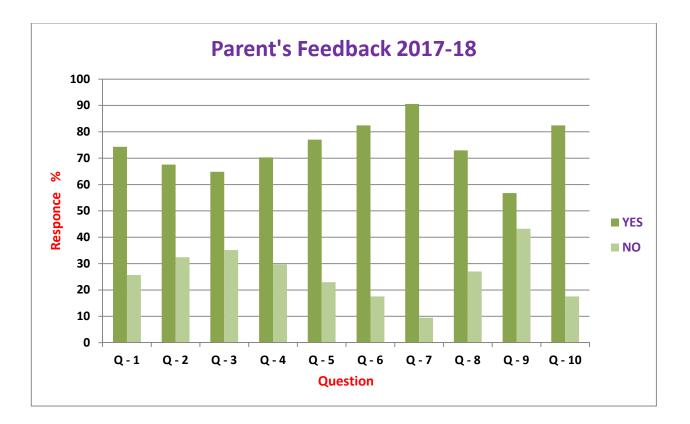
From the above table & diagram it is observed that the 87.76% teacher's rated the syllabus reflects current content & well defined, 81.63% need based. However, 61.22% teachers rated there is need of review of the syllabus. On an average 81% teachers are satisfied with the current content of the syllabi.

Parent Feedback:

The online feedback from the parents is collected on the current syllabus of the various programmes and analyzed. We have received total **74** parent's feedback on the current content of the syllabus. Analysis of the total **74** feedback received from the parents is done as follows:

			Response In %				
Q.	Parameters	YES		NO			
		Total	%	Total	%		
1.	Whether the syllabus of your child having current content	55	74.32	19	25.68		
2.	Does the content of the syllabus is heavy for your child	50	67.57	24	32.43		
3.	Whether the course curriculum intellectually motivate your	48	64.86	26	35.14		
•••	child		04.80	20	33.14		
4.	Was the course curriculum fulfilling your child expectations	52	70.27	22	29.73		
5.	Does the course help in developing personality of your child	57	77.03	17	22.97		
6.	Were the course is applicable in daily life	61	82.43	13	17.57		
7.	Whether the child achieved the course outcomes after	67	90.54	7	9.46		
/.	completing the courses				9.40		
8.	Whether study tour or field visits are necessary for	54	F4 72.07	20	27.03		
0.	enhancing the learning ability of your child	54	72.97	20	27.05		
9.	Does the syllabus is relevant to the solution for the local	42	2 56.76	22	43.24		
9.	problems			32	45.24		
10.	Does the your child gets adequate knowledge from the	61	82.43	13	17.57		
10.	course	01	02.43	12	17.57		
	Average %		73.92		26.08		





From the above table & daigram it is observed that the on an average 74% parents are satisfied with the current content of the syllabus designed by Savitribai Phule Pune University Pune.

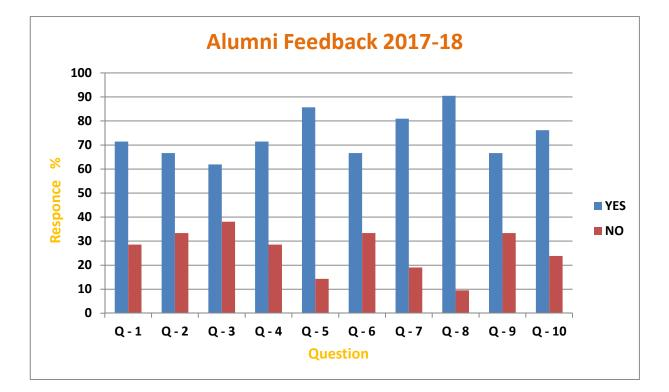
Alumni Feedback:

Our alumni are valuable for us. They provide us the inputs regarding improvement in facilities and employability of our students. We appeal our alumni to provide there sincere feedback on curriculum. We have received total **21** alumni online feedback on syllabus designed by Savitribai Phule Pune University Pune. Based on the comments of the alumni, the analysis is done as follows :

			Response In %				
Q.	Parameters	YES		NO			
		Total	%	Total	%		
1.	Was the syllabus updated enough	15	71.43	6	28.57		



2.	Was the course content interesting	14	66.67	7	33.33
3.	Did the course curriculum intellectually stimulate you	13	61.90	8	38.10
4.	Was the course curriculum fulfilling your expectations	15	71.43	6	28.57
5.	Does the syllabus create any interest to pursue post graduation / research in the particular subject	18	85.71	3	14.29
6.	Did the subject / course help in developing your personality	14	66.67	7	33.33
7.	Were the subject applicable in your practical / daily life	17	80.95	4	19.05
8.	Were reading material and references regarding curriculum / subject easily found	19	90.48	2	9.52
9.	Was the subject relevance to your job and the future aspirations	14	66.67	7	33.33
10.	Does the syllabi is effective in enhancing team work abilities	16	76.19	5	23.81
	Average %		73.81		26.19



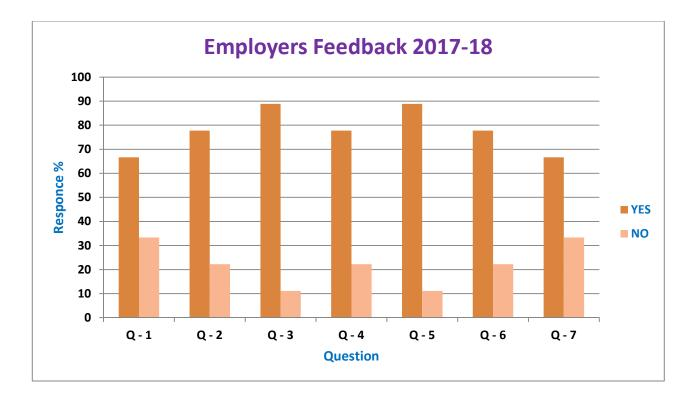
The above table & diagram shows that on an average more than 73% alumni's are satisfied with the current syllabus of the programmes B.A. & B.Com designed by Savitribai Phule Pune University, Pune.

Employers Feedback:

Employer's feedback is collected and analyzed on the syllabus designed by Savitribai Phule Pune University Pune. We have received total **09** employer's online feedback for the current academic year.

			Response In %		
Q.	Parameters		YES		0
		Total	%	Total	%
1.	Was the curriculum followed by the employee relevant for employability?	6	66.67	3	33.33
2.	Whether the curriculum is effective in developing innovative thinking	7	77.78	2	22.22
3.	Does the syllabus is effective in developing skill oriented human recourses	8	88.89	1	11.11
4.	Whether the syllabus is helpful for development of team work abilities	7	77.78	2	22.22
5.	Does the current syllabus is need based	8	88.89	1	11.11
6.	Does the syllabus is effective for development of entrepreneurship	7	77.78	2	22.22
7.	Whether curriculum is effective for development of communication skills	6	66.67	3	33.33
	Average %		77.78		22.22





From the above table & diagram it is seen that the 77.78% employer satisfied the syllabus design by Savitribai Phule Pune University, Pune.



(Mr. S. S.Tawade)

PRINCIPAL MVP's Arts, Commerce & Science College, Manmad, Dist. Nashik